


Buyers Guide:





Thank you for your interest in

Guardian[™] Lifebuoy Housing

Designed to keep water safety equipment safe and ready for action in the event of an emergency.



In this step-by-step guide...

- The key considerations when specifying a lifebuoy housing.
- Links to Glasdon lifebuoy housings, installation and instruction leaflets and demonstration videos.



Guardian[™] Lifebuoy Housings are available in two sizes to store life rings up to 750mm in diameter or alternative throwable lifesaving devices such as the B-Line[™] throwing Buoy.

Both models are designed with a universal fit to house lifebuoys and throwing buoys made by different manufacturers.



Guardian Lifebuoy Housing 600

- Ideal for 600mm lifebuoys with up to 50m of rope or two B-Line Throwing Buoys
- Available in red and white
- Height: 925mm | Width: 768mm
 Depth: 250mm
- Weight: 9kg



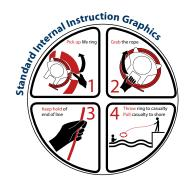
Guardian Lifebuoy Housing 750

- Ideal for 600mm or up to 750mm lifebuoys with up to 50m of rope or two B-Line Throwing Buoys
- Available in red and white
- Height: 1065mm | Width: 898mn
 Depth: 250mm
- Weight: 10.5kg

Built-in Safety and Inspection Features

- Manufactured from tough, vandal and weather resistant Durapol[™] polymer
- Ropemaster[™] Quick Release Rope
 Management System accepts various
 diameters of rope up to 50m (164')
- · Clear instruction sticker on the inside
- Strong housing cabinet door with knuckle hinge and hinge rod
- Toggle latch
- Inspection indicator
- Water seal

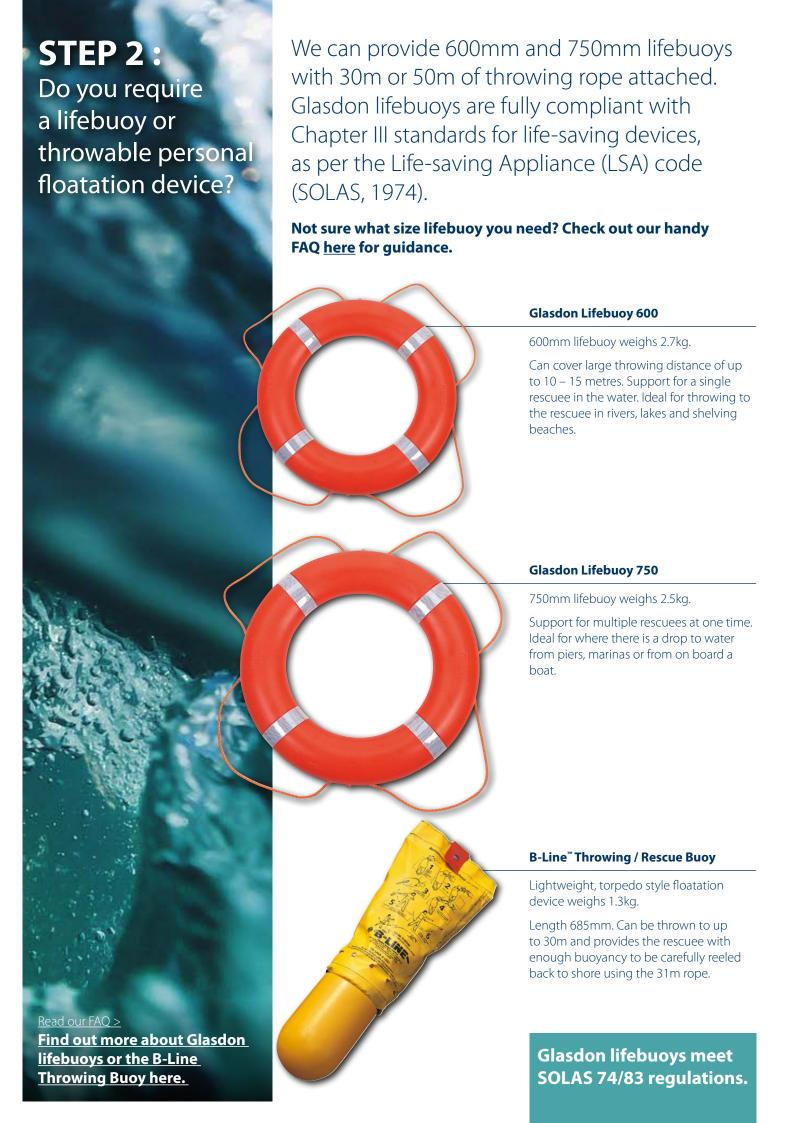
Environmentally friendly - the housing cabinet is recyclable after its service life













Whatever your existing or new location, Guardian™ Lifebuoy Housing is a flexible solution with rail, wall and pole mounting fixing options.

Create a lifebuoy station by attaching the housing cabinet to a pole. We also offer Armortec[™] coated steel poles which can be surface mounted or concreted-in below the ground.







Alternatively choose to easily mount the housing to existing walls and railings with our fixing kits.

(Easy to follow fixing instructions are available to download here.)



All Guardian[™] Lifebuoy Housings come with essential instruction stickers inside the cabinet to assist with the quick deployment of the life ring or rescue buoy and throwing rope.

The exterior front of the housing cabinet is also designed for personalisation. This gives you the option to add extra stickers with instructions or warnings along with your authority or company branding.

We can help you compile the messages, while our in-house team will design the artwork and send an initial visualisation which is completely free of charge.



Additional Inspection and Operation Features.

- Inspection Window easily view the contents inside without disturbing the door.
- Lid Stay helpful when the housing is mounted to a pole. The lid stay securely props the lid open during inspection.





About Us

Since 1959 our mission has been to design, manufacture and supply innovative market-leading products that enable our customers to contribute towards a cleaner, safer and more sustainable environment.

If you have any enquiries please contact us.

Order your Guardian™ Lifebuoy Housing today.

Call us on Freephone:

1800 656 606 (+44 1253 600 404)

Request a Quote:

www.glasdon.com/guardian-tm-lifebuoy-housings





Glasdon | Guardian™ Lifebuoy Housing



Glasdon | demonstration, optional extras & product testing | Guardian™ lifebuoy housing









